

M/ET-PD-EN2024V2 info@elite-solar.com



435W-455W

PERC MODULE



Modern Appearance

Sleek black design crafted for enhanced aesthetics and seamless integration into buildings.



Increased Efficiency

Increased module conversion efficiency from half cut cell structure (low resistance characteristic, decreased mismatch loss).



PID Resistance

Excellent Anti-PID performance guarantees limited power degradation for mass production.




Severe Weather Resilience

Certified to withstand: wind load (2400 Pascal) and snow load (5400 Pascal).



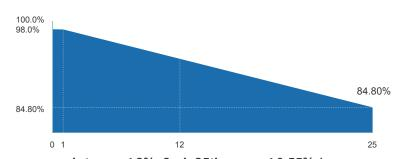
Durability Against Extreme Environmental Conditions

Exceptional durability against salt mist and ammonia exposure.



WARRANTY

EliTe Solar Mono Module
Linear Performance Warranty



1st year \leq 2%, 2nd~25th years \leq 0.55% / year



Guarantee on product material and workmanship



Linear power output warranty







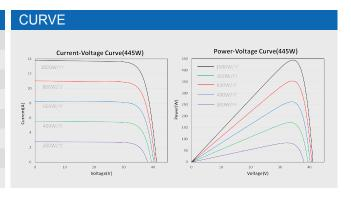




ELECTRICAL SPECIFICATIONS					
Module Type	ET-M760BH435BB	ET-M760BH440BB	ET-M760BH445BB	ET-M760BH450BB	ET-M760BH455BB
Maximum Power -P _{mp} (W)	435	440	445	450	455
Open Circuit Voltage -V _{oc} (V)	41.00	41.10	41.21	41.33	41.44
Short Circuit Current -I sc (A)	13.60	13.69	13.77	13.85	13.94
Maximum Power Voltage -V mp (V)	34.10	34.30	34.50	34.70	34.85
Maximum Power Current -I mp (A)	12.76	12.83	12.90	12.97	13.06
Module Efficiency STC-η m (%)	20.1%	20.3%	20.6%	20.8%	21.0%
Power Tolerance (W)			0-+3%		
Pmax Temperature Coefficient			-0.340%/°C		
Voc Temperature Coefficient			-0.263%/°C		
Isc Temperature Coefficient			+0.054%/°C		
Fire Performance			Class C(IEC)/Type 1(UL)		

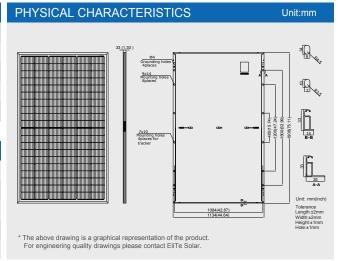
ELECTRICAL SPECIFICATIONS(NOCT)					
Module Type	ET-M760BH435BB	ET-M760BH440BB	ET-M760BH445BB	ET-M760BH450BB	ET-M760BH455BB
Maximum Power -P mp (W)	326	330	334	338	342
Open Circuit Voltage -V oc (V)	38.34	38.44	38.54	38.64	38.74
Short Circuit Current -I sc (A)	11.22	11.29	11.36	11.43	11.50
Maximum Power Voltage -V _{mp} (V	30.64	30.84	31.04	31.24	31.44
Maximum Power Current -I mp (A)	10.64	10.70	10.76	10.82	10.88

MECHANICAL SPECIFICATIONS		
External Dimensi	ion 1908 x 1134 x 33mm	
Weight	24kg	
Solar Cells	PERC Mono crystalline 182 x 91 mm (120pcs)	
Front Glass	3.2mm AR coating tempered glass	
Frame	Anodized aluminium alloy	
Junction Box	IP68, 3 diodes	
Cable Length (Including Connector)	4.0 mm²(12AWG), Portrait:200mm(+)/400mm(-);Or customized	
Connector	MC4 Compatible	



APPLICATION CONDITIONS	
Maximum System Voltage	1500VDC
Maximum Series Fuse Rating	25A
Operating Temperature	-40~+85 °C
Nominal Operating Cell Temperature	45±2 °C
Mechanical Load	5400Pa/2400Pa

PACKING MANNER	
Container	40'HQ
Pieces per Pallet	33
Size of packing (mm)	1944*1130*1264
Weight of packing (kg)	832
Pieces per Container	792/753(NA)



Note: The specifications are obtained under the Standard Test Conditions (STCs): 1000 W/m² solar irradiance, 1.5 Air Mass, and cell temperature of 25°C.

The NOCT is obtained under the Test Conditions: 800 W/m², 20°C ambient temperature, 1m/s wind speed, AM 1.5 spectrum.

Please contact info@elite-solar.com for technical support. The actual transactions will be subject to the contracts. This parameter is for reference only and it is not a part of the contracts. The specifications are subject to change without prior notice.